

EPIC PLUS Workstation

Zenith



Features:

The simplicity of Epic Plus workstation provides a robust surface for changeable work modes while allowing the rest of your furniture to do the talking. Epic Plus' design coherence creates opportunities for different linear configurations, adaptable to both concentrated and collaborative work. The workstation's flexibility also extends to length adjustability in the under-desk support and its compatibility with Framed, Precinct and Ctrl screens. The workstation is available in a range of desk sizes that provide individualised solutions tailored to your employees and your business. The slim, slightly akimbo leg lines of Epic Plus workstation provides a simple and timeless aesthetic for the workplace.

Options:

- <u>90</u>, <u>120</u> and <u>180</u> Degree configurations
- Compatible with framed S30 screens on all 180 degree configurations, 90 and 120 degree pods
- Ctrl Screen Rails Worktop Mounted & Double Sided Rail compatibility 180 Degree and 90 Degree (limitations apply)
- Compatible with Cable Sleeve, Cable Hub, Glovebox (min desk size 1200mm), 96mm Duct
- Floorsight pucks and sensors

Design: ZENITH DESIGN STUDIO

Warranty: 10 years

Certification: GECA, Greenguard, AFRDI

Load Rating: Standard load limit for desks = 100kgs including the worktop weight. Contact your Zenith Sales office if you require anything exceeding this limitation.

Finishes:

Worktop: 25mm laminate, veneer or custom top Leg & frame: Powder coated in Zenith House Matt/Satin/ Fine Texture range Custom colours on request

Zenith House Powder Coat:



Olive (Matt/ Fine Texture)

90 Degree



 90 Degree Single

 3 End Left Hand

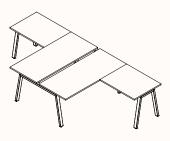
 Length Range:
 1200-2400mm

 Depth Range:
 600-900mm

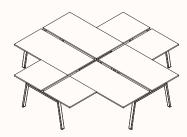
 Height:
 750mm



90 Degree Single 3 End Right Hand



Pod of 2 3 End Right Hand



Pod of 4 3 End Left Hand & 3 End Right Hand

120 Degree



120 Degree Single Length Range: 1200-2000mm Depth Range: 600-900mm Height: 750mm



120 Degree Pod of 3



120 Degree Pod of 6

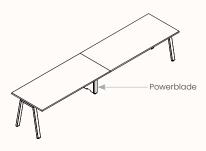


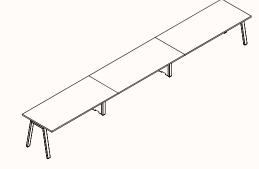
180 Degree



180 Degree Single

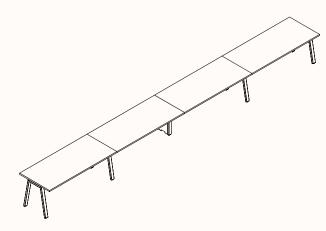
Length Range: 900-2400mm Depth Range: 600-900mm 750mm Height: These measurements apply to all worktop sizes within the Epic Plus range.



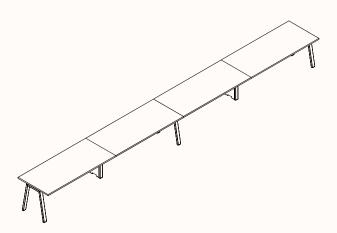


Run of 2

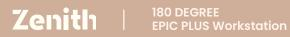
Run of 3



Run of 4 1x Powerblade Shared Leg

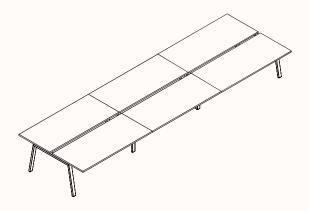


Run of 4 2x Powerblade Shared Leg

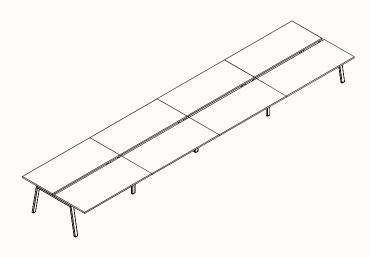




Pod of 2

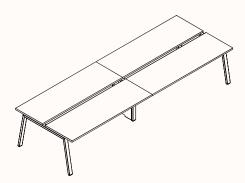


Pod of 6 Straight Shared Legs with 1x Powerblade

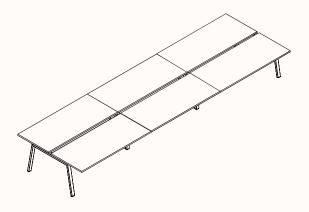


Pod of 8 Straight Shared Legs with 1x Powerblade

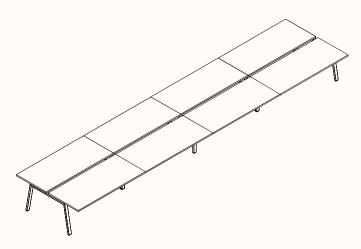
Note: Overall depth of Pod dependant on screen type and gap.



Pod of 4 Straight Shared Leg with Powerblade



Pod of 6 Straight Shared Legs with 2x Powerblade



Pod of 8 Straight Shared Legs with 2x Powerblade

Zenith |

180 DEGREE EPIC PLUS Workstation