
# Zenith

# **ALPHA SPACE** Workboard



#### **Features:**

Alpha Space provides a mobile collaborative tool for flexible workspaces. The four optional substrates; whiteboard, laminate, pinnable fabric & sonic board provide a surface for brainstorming and idea sharing, pinning images, and sticking post-it notes.

The connecting cross beam has a curved profile which acts as a comfortable pull handle making it easy to relocate around the workplace from one team setting to the next.

Design: ZENITH DESIGN STUDIO

Warranty: 10 year warranty on the frame, 2 year warranty on whiteboard and any other panel selected

#### **Options:**

- Four different board substrates to be applied in three different ways, see page 2
- Accessories: Stationary Holder and Lower Shelf

#### **Finishes:**

Frame & Accessories: Powder coat (Accessories to match frame colour)

Board Substrates:

Fabric Board (pinnable): Zenith house screen & upholstery fabrics or COM, refer to Zenith screen fabric specification Whiteboard: Non-magnetic writable board Sonic Board (pinnable): Zenith house range Laminate Board: Zenith house range

Cool Grey

(Satin

Light Grey ZPET\_004

5024

#### **Powder Coat:**







(Satin/Matt)

Monument (Matt)

## **Sonic Board:**



(Satin)








Silver ZPET\_006





#### Laminate:

Light Maple Maple Wood Wood 2358 0413



# Frame & Board Combinations



Frame A



Side 1: WB Side 2: WB



Side 1: FAB Side 2: WB



Frame B



Side 1 Upper: WB Side 1 Lower: SB Side 2: WB



Side 1 Upper: WB Side 1 Lower: LAM Side 2: WB



Side 1 Upper: WB Side 1 Lower: FAB Side 2: WB



Side 1 Upper: WB Side 1 Lower: LAM Side 2: LAM



Side 1 Upper: WB Side 1 Lower: FAB Side 2: FAB



Frame C



Side 1 Upper: WB Side 1 Lower: SB Side 2 Upper: WB Side 2 Lower: SB



Side 1 Upper: WB Side 1 Lower: LAM Side 2 Upper: WB Side 2 Lower: LAM

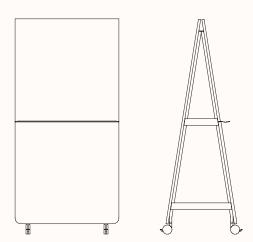


Side 1 Upper: WB Side 1 Lower: FAB Side 2 Upper: WB Side 2 Lower: FAB



WB - Whiteboard SB - Sonic Board LAM - Laminate FAB - Fabric

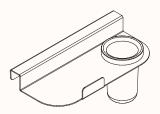
#### Dimensions



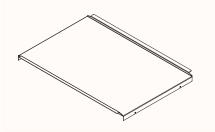
# Alpha Space Workboard

OW 900mm OD 714mm OH 1870mm Radius bottom corners R50mm

# Accessories



**Stationary Holder** OW 240mm OD 115mm Pen Cup Height 100mm Pen Cup Dia Ø53mm



Lower Storage Shelf OW 700mm OD 500mm



ALPHA SPACE Workboard